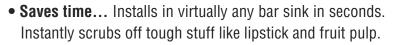


Customers love our glass washers...

Because nothing cleans glassware faster or better!



• Saves work... Clean glasses on demand. No racks to load/unload and move. Less chance for breakage too.

• Saves money... Low purchase cost, low operating and no maintenance cost, less water and chemical usage.

• More versatile... Large selection of brushes to clean virtually any size and shape of glassware.

• More profit... Properly cleaned glassware results in better quality draught beer, often yielding many extra glasses per keg and thousands per year in profit.



Built for busy bars, the "A" Series is economical to buy and built to stay that way. Five spinning brushes clean inside and out simultaneously for crystal clear glassware.

"SS" Series **Submersible Glass Washer**

Compact design fits under bars even if space is tight. Convenient inline switch. Submersible motor runs smooth and quiet....the ultimate Glass Washing machine.

Specifications:

Model A-200 Motor: 1/3 HP

Voltage: 115v - 60hz GFCI Protected

Shipping Weight: 27lbs Product size: 18"H x 12"L x 8"W **Carton size:** 20"H x 16"L x 11"W Approvals by (1) to: UL, CSA, NSF

Specifications:

Model SS-100


Motor: 1/3 HP

Voltage: 100v - 120v 50/60hz GFCI Protected

Shipping Weight: 27lbs Product size: 12"H x 12"L x 8"W Carton size: 14"H x 16"L x 11"W Approvals by (1) to: UL, CSA, NSF

Model Variations: Model SS-101 with Voltage Voltage: 220-240v 50/60hz

No GFCI included but required to operate











Manual Glass Washer that easily removes lipstick etc. before glasses go in cabinet washer

Also can be used as back up Glass Washer

Cleaning solution stays self-contained in bucket






Model GWM-1 Shipping Weight: 2lbs

Product size: 7.5"H $\times 5.5$ "L $\times 5.5$ "W Carton size: 8.5"H x 6.5"L x 6"W



Model GWM-300



Bar Maid Two and Three Brush Glass Washers

Two and Three brush models with firm-grip suction cup bases

Heavy duty long-life brushes

Brushes are replaceable

Specifications:

Specifications:

Model GWM-300 Shipping Weight: 2lbs

Model GWM-200 Shipping Weight: 2lbs Product size: $8"H \times 8"L \times 4"W$

Product size: 8"H x 9.5"L x 4.5"W

Carton size: 9"H x 10"L x 4.5"W

Carton size: 9"H x 8"L x 4.5"W

Electric Glass Washer Chip Mat

Helps protect glasses from accidental chipping or breakage.

Fits all current makes and models

Model GWM-200

Specifications:

Model GWC-200 Shipping Weight: 1lb Product size: 12"L x 8.5"W

Why are clean glasses so important?

For a bar, clean glasses are more than a luxury...they are a necessity. Improperly cleaned glassware can ruin an establishment's reputation and seriously impact the bottom line.





Clean VS. Not so clean

UNITS OF BEER PER KEG					PROFIT PER KEG
	NO HEAD	½" HEAD	1" HEAD	EXTRA UNITS WITH ½" TO 1" HEAD	Extra Glasses = Extra Profit
12oz. Pilsner	165	189	220	24 to 55	\$4 each = \$96 to \$220 Profit
12oz. Mug	165	176	203	11 to 38	\$4 each = \$44 to \$152
16oz. Pint	124	140	163	16 to 39	\$5 each = \$80 to \$195 Profit

THE BEST DRAFT BEER IN **TOWN IS ALSO** THE MOST PROFITABLE!

A properly cleaned glass allows water to sheet off evenly, leaving it to dry spot and streak free. It also promotes an appealing "head" on the beer that leaves a lace with every sip. As the chart above reveals, an Electric Glass Washer and proper chemicals may easily pay for itself. A poorly cleaned glass may leave grease, dirt or soap film that can leave beverages "flat" and a create a negative customer experience.